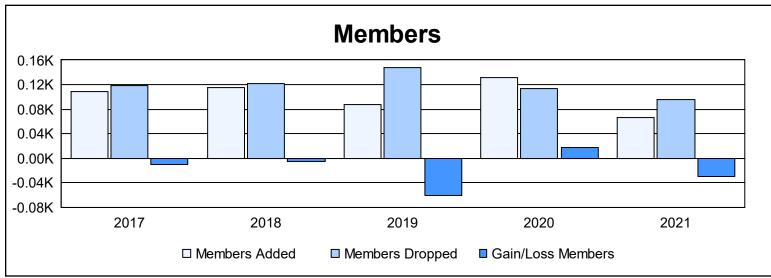
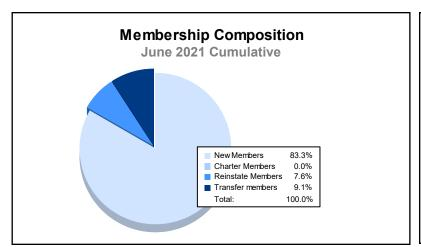
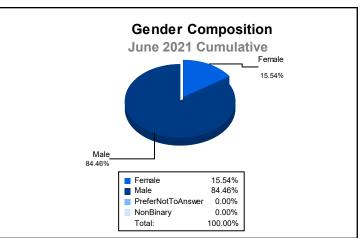
District 110BZ As of June 2021 Cumulative

Year	New Clubs	Dropped Clubs	Gain/ Loss Clubs	New Members	Charter Members	Reinstate Members	Transfer Members	Total Member Added	Total Members Dropped	Gain/ Loss Members
2016-2017	0	0	0	100	0	5	3	108	119	-11
2017-2018	0	0	0	110	0	1	4	115	121	-6
2018-2019	0	0	0	80	0	2	5	87	148	-61
2019-2020	0	0	0	125	0	1	5	131	114	17
2020-2021	0	0	0	55	0	5	6	66	96	-30
Average	0	0	0	94	0	3	5	101	120	-18









MBR0065 Page 2 of 2 8/17/2021 9:41:20AM